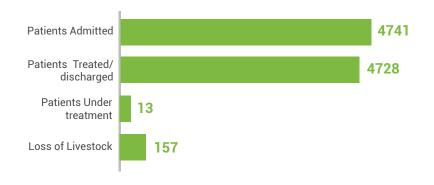
# Situation Report for heatwave 2024

## **Progress on Heatwave Response**

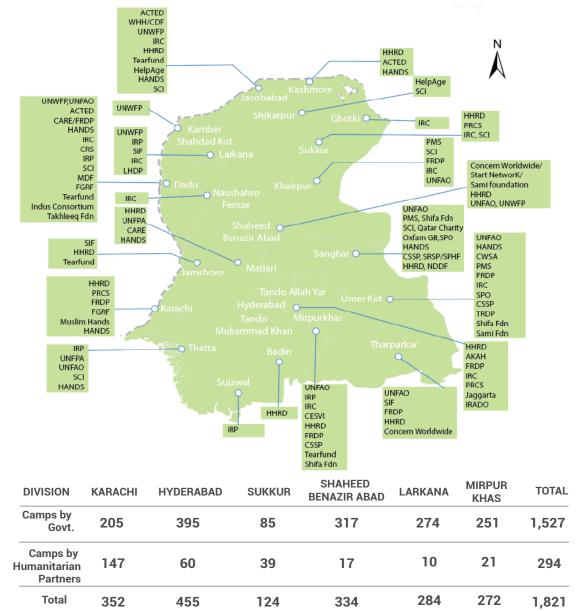
(Period Covered 1500 hrs 21-05-2024 - 1500 hrs 12-06-2024)

- --PDMA and DDMAs are closely monitoring the situation/ Heatwave Response Plan.
- --Provincial Emergency Operation Centre PDMA Sindh is closely coordinating with all DDMAs/District EOCs and all Humanitarian Partners.
- --Establishment of additional heat stabilization camps is ongoing in various districts.
- --40 Humanitarian Partners continued their support in Heatwave Response Plan by establishing 294 heat stabilization camps in various districts.
- --40 Humanitarian Partners conducted awareness sessions on heatwave impacts, distr--ibuted Information, Education & Communication (IECC) material, displayed Banners and awareness raising through print, electronic, social and local mediacontent approved by PDMA.
- --Deputy Commissioners / Chairmen DDMAs with dedicated team are regularly visiting heat stabilization camps in their respective districts.
- --40 Humanitarian Partners providing support in safe transportation/ shifting of referred patients from Camps to Heat Stroke Centers / hospitals.
- -- Deputy Commissioners/ Chairmen DDMAs initiated Plantation Drive in some of the districts

Patients	Patients	Patients	Loss of			
Admitted	Treated/discharged	Under treatment	Livestock			
4741	4728	13	157			

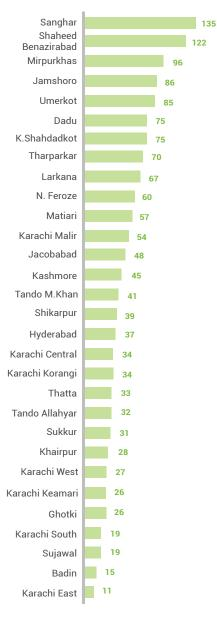


Heat Stabilization Camps establishted by the Government of Sindh and Humanitarain Partners (Presence of Humanitarain Partners in districts with active engagement in Heatwave Response Plan 2024)

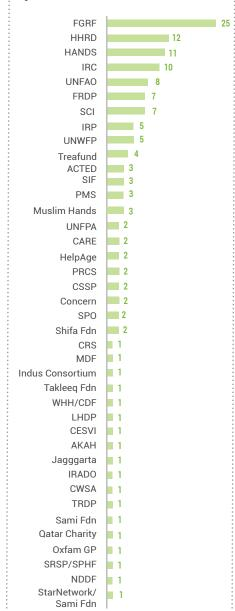


## **District Wise** Heat Stroke Report

### **District wise Camps established** By Government of Sindh



#### **Humanitarian Partners Presence** by District



Heat Stroke Report (Period Covered 1500 hrs 21-05-2024 - 1500 hrs 12-06-2024)

13

157

**Number of Patients Admitted** 

**Number of Patients** Treated/discharged **Number of Patients Under treatment** 

Casualty

**Loss of Livestock** 

Sr#	Division	District	Number of Patients Admitted				Number of Patients Treated/discharged			Number of Patients Under treatment			Casualty (if any)				Loss of Livestock					
			Male	Female	Children	Total	Male	Female	Children	Total	Male	Female	Children	Total	Male	Female	Children	Total	Goat/ Sheep	Buffalo/ Cow	Camel	Other Animals
1	Vbi	Korangi	0	1	0	1	0	1	0	1	0	0	0	0	0	0	0	0	0	0	0	0
2		Malir	36	50	16	102	36	50	16	102	0	0	0	0	0	0	0	0	0	0	0	0
3	Karachi	South	78	15	0	93	78	15	0	93	0	0	0	0	0	0	0	0	0	0	0	0
4		West	17	0	1	18	17	0	1	18	0	0	0	0	0	0	0	0	0	0	0	0
5		Badin	18	14	13	45	14	11	11	36	4	3	2	9	0	0	0	0	0	0	0	0
6		Hyderabad	82	29	0	111	82	29	0	111	0	0	0	0	0	0	0	0	15	3	0	1
7	Hyderabad	Jamshoro	195	128	23	346	195	128	23	346	0	0	0	0	0	0	0	0	1	4	0	0
8	nyderabad	Matiari	3	0	0	3	3	0	0	3	0	0	0	0	0	0	0	0	0	0	0	0
9		Sujawal	101	46	14	161	101	46	14	161	0	0	0	0	0	0	0	0	0	0	0	0
10		Tando Allahyar	24	7	4	35	24	7	4	35	0	0	0	0	0	0	0	0	0	0	0	0
11		Ghotki	3	0	0	3	3	0	0	3	0	0	0	0	0	0	0	0	0	0	0	0
12	Sukkur	Khairpur	315	196	56	567	315	196	52	563	0	0	4	4	0	0	0	0	0	0	0	0
13		Sukkur	0	0	0	0	0	0	0	0	0	0	0	0	0	0	0	0	1	3	0	0
14		Sanghar	23	7	25	55	23	7	25	55	0	0	0	0	0	0	0	0	1	2	0	0
15	Shaheed Benazirabad	Shaheed Benazirabad	596	294	66	956	596	294	66	956	0	0	0	0	0	0	0	0	0	0	0	0
16	Democratica	Naushahro Feroze	51	25	0	76	51	25	0	76	0	0	0	0	0	0	0	0	0	0	0	0
17		Jacobabad	254	144	113	511	254	144	113	511	0	0	0	0	0	0	0	0	0	0	0	0
18		Kamber Shahdadkot	154	170	28	352	154	170	28	352	0	0	0	0	0	0	0	0	0	23	10	24
19	Larkana	Kashmore	44	46	29	119	44	46	29	119	0	0	0	0	0	0	0	0	0	26	0	18
20		Larkana	99	97	41	237	99	97	41	237	0	0	0	0	0	0	0	0	0	0	0	0
21		Shikarpur	82	81	25	188	82	81	25	188	0	0	0	0	0	0	0	0	0	0	0	0
22		Tharparkar	81	60	8	149	81	60	8	149	0	0	0	0	0	0	0	0	23	1	0	1
23	Mirpurkhas	Umerkot	465	102	46	613	465	102	46	613	0	0	0	0	0	0	0	0	0	0	0	0
		Total	2721	1512	508	4741	2717	1509	502	4728	4	3	6	13	0	0	0	0	41	62	10	44